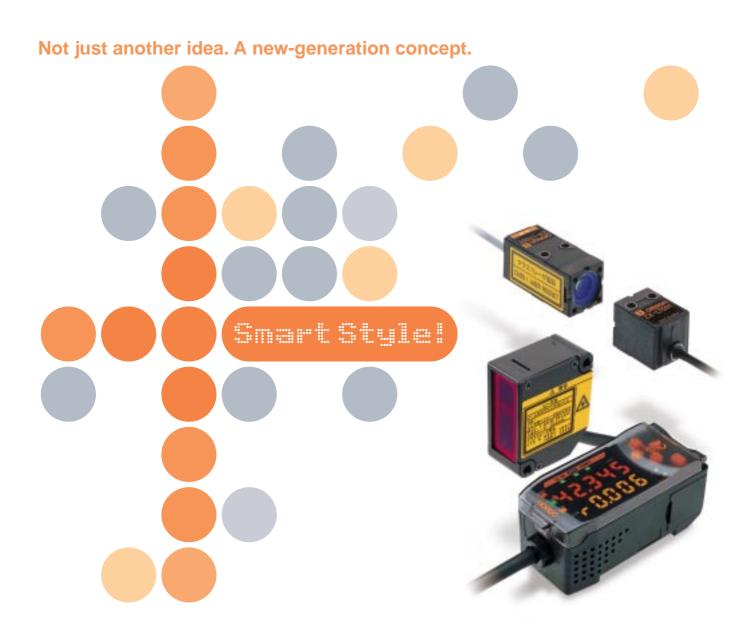
OMRON

Smart Sensor ZX Series

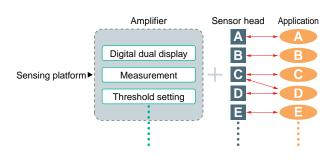






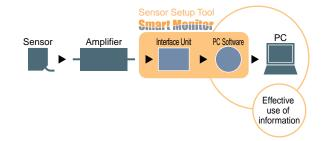
Smart

A host of remarkable functions inside a compact body. OMRON's sensing platform meets a wide range of diverse applications by offering a broad selection of heads employing different detection methods.



Stylish

The SmartMonitor ZX-series Sensor Setup Tool enables connection with a PC. A stylish new proposal for digital sensing.



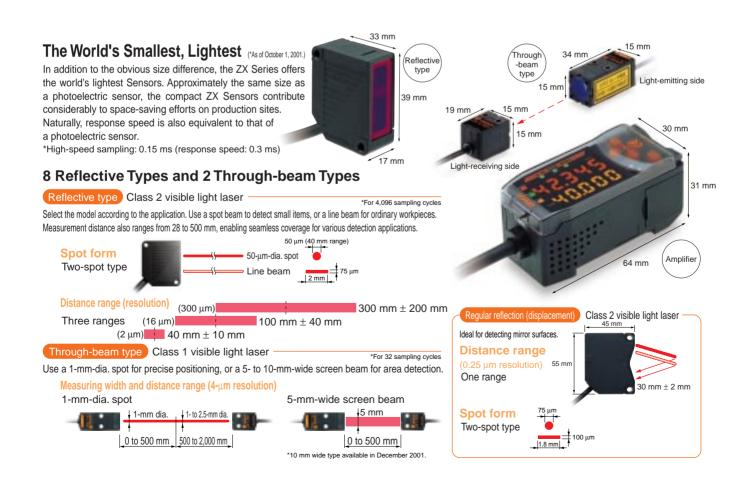
A New Proposal to All Sensor Users, from OMRON.



Small and Versatile

Small in size, big in advantages.





Advanced Functions

Advanced functions respond to evolving needs.

A Full Complement of Practical Functions

Operation Setting with No Need for a Digital Panel Meter patent pending By simply fitting the Processor between two Amplifiers, the processing

results of two Sensors can be displayed on a single Amplifier. Setting parameters only need to be input on one Amplifier.



Equipped with a Laser Lifetime Monitor

Self-detection and Display of Laser Diode Lifetime

When laser diode deterioration is detected, a warning appears on the subdigital display. Early detection enables timely, trouble-free replacement.



Reflective type

Light-intensity Mode: High-performance Laser Photoelectric Sensor

Light intensity can be detected by the ultra-small spot of the laser beam. By operating as a high-precision laser photoelectric sensor, rather than a displacement meter, this enables detection of small items with backgrounds, as well as color detection. Ideal function settings are possible by using both the displacement mode and the light-intensity mode to meet multiple application needs.



Easy Operation

Advanced functionality; easy to operate.

Top Priority Placed on Easy Operation

The ZX Series combines advanced functions and high performance with easy operation. This operating ease is further enhanced by the OMRON E3X-DA-N Digital Fiber Amplifier* interface.



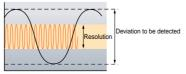




Easy-to-see Resolution patent pending

The resolution of the desired workpiece can also be easily determined by detection. The resolution display clearly shows the margin available for the threshold setting, to allow accurate judgement of detectability.





Comprehensive Teaching Functions

Position/2-point/Automatic

Three teaching functions rival the performance of photoelectric sensors.

Position teaching

For high-precision positioning applications.

2-point teaching


For detecting ultra-small level differences between two points.

Automatic teaching

For teaching without stopping the workpiece.

Flexible Mounting Direction

The Side-View Attachment (sold separately) enables a variety of mounting possibilities.



Other Easy-to-use Functions

Scaling, Reverse Display, Display-OFF Mode, ECO Mode, Display Digit Change, Measurement (Timer/Hold Functions), Threshold Setting, I/O Setting, Mutual Interference (when using the Processor), Function Lock, Initial Reset, Zero Reset, Derivative Function, Sensitivity Selection, Monitor Focus, etc.

The New Smart Monitor ZX-series Sensor Setup Tool

Intelligent Operation

New sensor proposals for IT applications. Available soon



PC Connection Takes Full Advantage of Sensor Performance

Use of the PC screen greatly enhances the panel display. Unlike conventional systems, the detection results from applications such as waveform monitoring and data logging can



Waveform Monitoring

Easy waveform monitoring replaces the conventional oscilloscope. Drag & drop threshold setting and other easy-to-use functions further enhance operation.

Waveform monitoring



Flexible Quality Control

Data Logging

The ability to log detection data and manage the system history enables efficient and effective quality control, and aids in determining necessary countermeasures.



*The screen image may differ from that of the actual product.

List Display Simplifies Setup

Complicated settings can be easily made with only the Amplifier panel while referring to function menus. Settings can also be imported and exported as text data.



PC Software Specifications

Monitoring Digital Values

- Setting differential direct threshold values
- Teaching settings

Waveform monitoring

- Waveform collection
 Waveform observation and editing
- Waveform saving and loading

Data Logging

■ Compilation settings ■ Microsoft Excel compatible

Configurator Functions

- Setting Amplifier functions
- (actual measurement scaling, input scaling, etc.)
- Saving and loading Amplifier setting conditions

*Microsoft Excel is a trademark of Microsoft Corporation of the U.S.

...more!



For details, look here. http://www.fa.omron.co.jp/smart/

(Available only in Japanese now)

OMRON Corporation **Industrial Automation Company**

Application Sensors Division Sensing Devices and Components Division H.Q.

Shiokoji Horikawa, Shimogyo-ku, Kyoto, 600-8530 Japan

Tel: (81)75-344-7068/Fax: (81)75-344-7107

Regional Headquarters

OMRON EUROPE B.V.

Sensor Business Unit, Carl-Benz-Str. 4, D-71154 Nufringen,

Tel: (49)7032-811-0/Fax: (49)7032-811-199

OMRON ELECTRONICS LLC

1 East Commerce Drive, Schaumburg, IL 60173

Tel: (1)847-843-7900/Fax: (1)847-843-8568

OMRON ASIA PACIFIC PTE. LTD.

83 Clemenceau Avenue, #11-01, UE Square, 239920 Singapore Tel: (65)835-3011/Fax: (65)835-2711

OMRON CHINA CO., LTD. BEIJING OFFICE

Room 1028, Office Building, Beijing Capital Times Square, No. 88 West Chang'an Road, Beijing, 100031 China

Tel: (86)10-8391-3005/Fax: (86)10-8391-3688

Authorized	Distributor:
-------------------	--------------